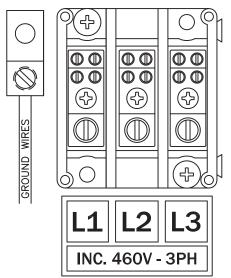


## MERCURY DISPLACEMENT INDUSTRIES, INC.

Post Office Box 710 - U.S. 12 East - Edwardsburg, Michigan 49112-0710 Phone (269) 663-8574 - Fax (269) 663-2924 (800) 634-4077

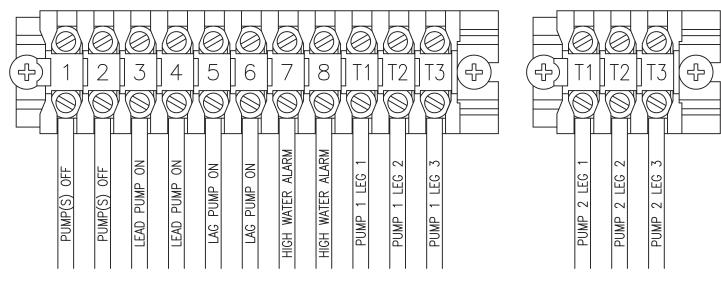
## PANEL#: 50A510 CONNECTION DIAGRAM

INCOMING POWER CONNECTION REQUIRED TORQUE FOR TERMINAL BLOCK SCREWS IS



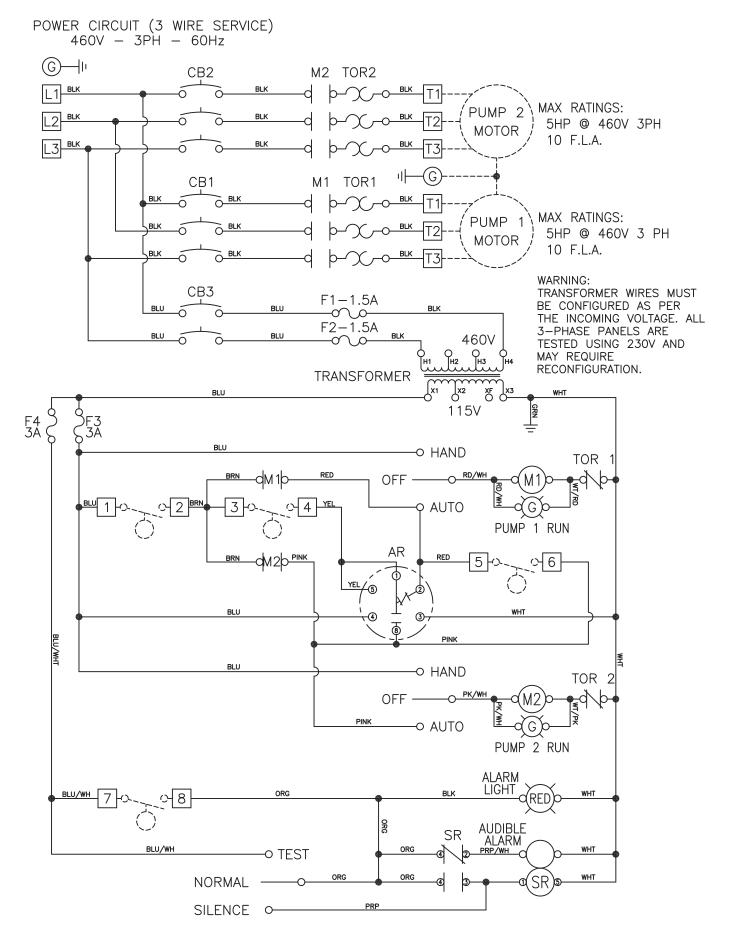
- 8 14 AWG = 35 in-lbs
- 4 6 AWG = 45 in-lbs
- 2 3 AWG = 50 in-lbs

PUMP & FLOAT CONNECTIONS REQUIRED TORQUE FOR TERMINAL BLOCK SCREWS IS 16 in-lbs.



Contactors - Relays - Switches

http://www.mdius.com



NOTES: FLOAT SWITCH TO BE RATED 2 AMPS @ 120V MINIMUM. MAIN PANEL DISCONNECT MUST BE PROVIDED BY INSTALLER. DASHED LINES INDICATE ITEM NOT CONTAINED IN THE PANEL. FIELD WIRING MUST BE A MINIMUM OF 60° COPPER WIRE.