Champion Pump

SUBMERSIBLE SOLIDS HANDLING PUMP

Series: CP6NC 18-60 HP / 1750 RPM Discharge: 6" Spherical solids handling: 3"

DISCHARGE 6", 125 lb, flange horizontal.

LIQUID TEMPERATURE 104 °F (40 °C) continuous.

VOLUTE Cast iron ASTM A-48 class 30.

WEAR RING Bronze.

MOTOR HOUSING Cast iron ASTM A-48 class 30.

SEAL PLATE Cast iron ASTM A-48 class 30.

IMPELLER Design: 1 vane (2 for 48 and 60 HP), closed, with vanes on back side. Material: cast iron ASTM A-48 class 30.

SHAFT 416 series stainless steel.

SQUARE RINGS Buna-N.

PAINT Air dry enamel, water based.

DIAPHRAGM Buna-N.

HARDWARE

300 series stainless steel.

SEAL

Design: double, mechanical, oil filled chamber. **Material:** silicon carbide outboard seal, carbon ceramic inboard seal, Buna-N elastomer and stainless steel hardware.

CORD ENTRY

25 ft of neoprene cord 2/3 G, sealed against moisture.

BEARINGS

Upper: ball, single row, oil lubricated, for radial load. **Lower:** ball, single row, oil lubricated, for radial and thrust load.

MOTOR

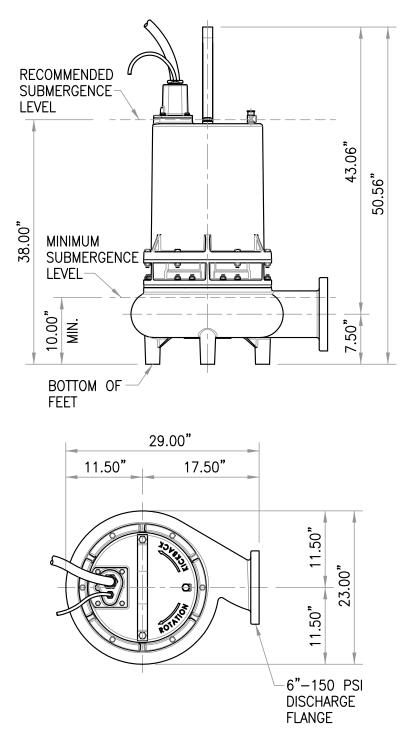
NEMA B, three phase, 230 & 460 volts, 60 Hz, 1750 RPM, oil filled. Requires overload protection to be included in control panel.

MOISTURE SENSOR Normally open (N/O) included.

TEMPERATURE SENSOR Normally closed (N/C) included.

OPTIONAL EQUIPMENT

Impeller trimming, additional cord, tungsten carbide seal, slide rail coupling



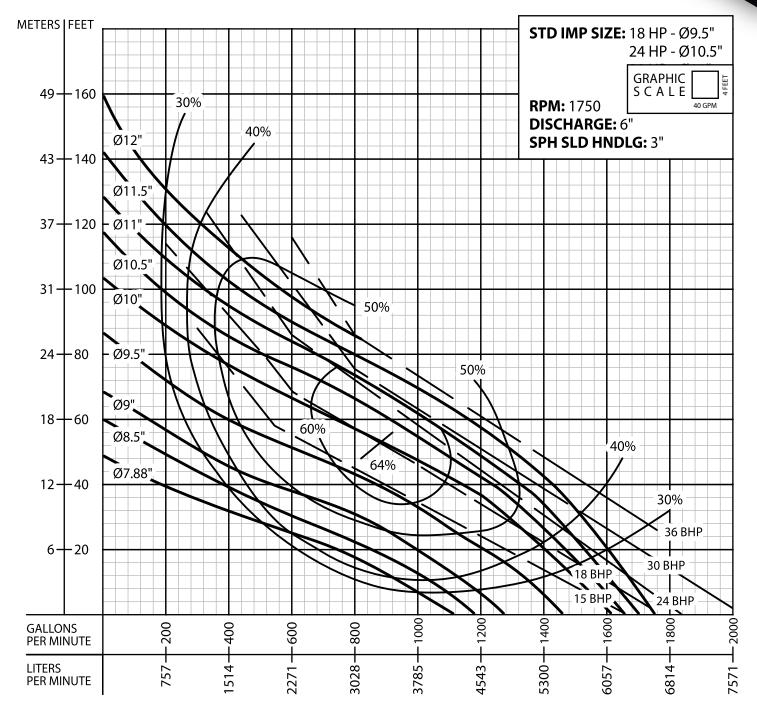
MODEL	HP	VOLTS	PHASE	RPM	MAX AMPS	LOCKED ROTOR AMPS	NEMA CODE	CORD SIZE	CORD TYPE	CORD LENGTH	WEIGHT
CP6NC18034	18	230	3	1750	50.6	232	F	2/3	G	25'	891
CP6NC18044	18	460	3	1750	25.3	116	F	2/3	G	25'	891
CP6NC24034	24	230	3	1750	62.8	290	E	2/3	G	25'	928
CP6NC24044	24	460	3	1750	31.4	145	E	2/3	G	25'	928
CP6NC30034	30	230	3	1750	75.8	364	E	2/3	G	25'	985
CP6NC30044	30	460	3	1750	37.9	182	Е	2/3	G	25'	985
CP6NC36034	36	230	3	1750	90	434	E	2/3	G	25'	992
CP6NC36044	36	460	3	1750	45	217	E	2/3	G	25'	992
CP6NC48044	48	460	3	1750	65	290	E	2/3	G	25'	1014
CP6NC60044	60	460	3	1750	78	363	E	2/3	G	25'	1052

IMPORTANT!

1. Never use this pump to handle explosive liquids. 2. This pump is not approved to be used in swimming pools, recreational installations or any application where human contact may be common. 3. Pump may be operated "dry" for extended periods without damage to motor &/or seals. 4. Testing is performed with water specific gravity of 1.0 @ 68 °F (20 °C); other fluids may vary performance.

Champion Pump

CP6NC18034 CP6NC18044 CP6NC24034 CP6NC24044

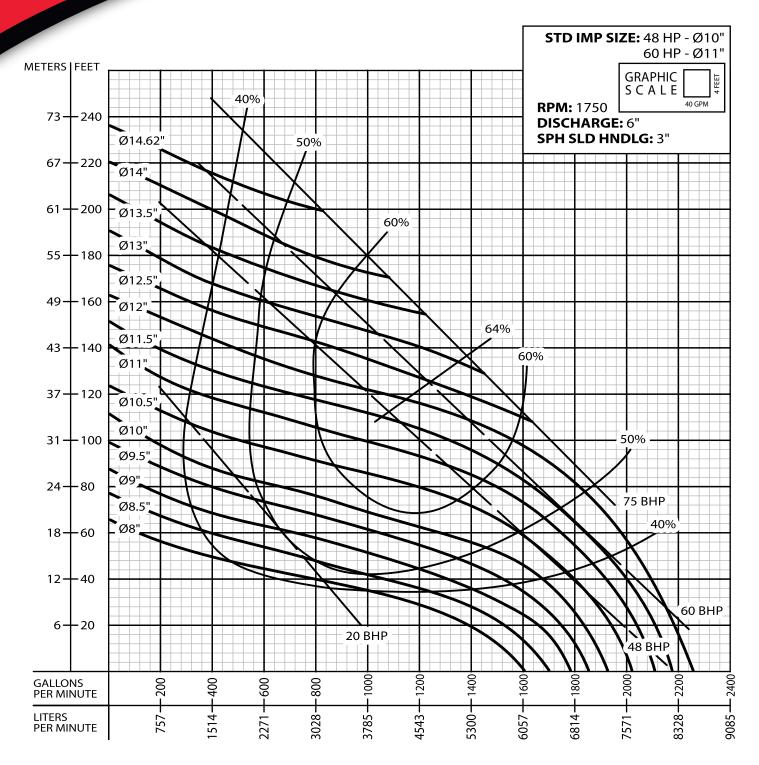


IMPORTANT!

1. Never use this pump to handle explosive liquids. 2. This pump is not approved to be used in swimming pools, recreational installations or any application where human contact may be common. 3. Pump may be operated "dry" for extended periods without damage to motor &/or seals. 4. Testing is performed with water specific gravity of 1.0 @ 68 °F (20 °C); other fluids may vary performance.

CP6NC30034	CP6NC36044
CP6NC30044	CP6NC48044
CP6NC36034	CP6NC60044





IMPORTANT!

1. Never use this pump to handle explosive liquids. 2. This pump is not approved to be used in swimming pools, recreational installations or any application where human contact may be common. 3. Pump may be operated "dry" for extended periods without damage to motor &/or seals. 4. Testing is performed with water specific gravity of 1.0 @ 68 °F (20 °C); other fluids may vary performance.